# STUDENT PERSPECTIVE

# **CAMPUS RESPONSES TO COVID-19**

How do students on CCCU campuses rate their institution's pandemic response? As part of the CCCU's Collaborative Assessment Project, CCCU campuses administered the "Thriving Quotient" survey in Fall 2020 to more than 4,800 students across the U.S. and Canada, focusing on the support, protection, and communication students felt they received from their institution in the midst of COVID-19.

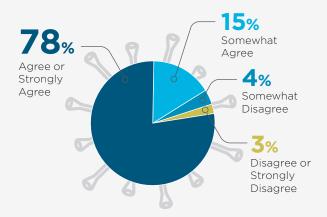
64%

Somewhat

Dissatisfied

# **HEALTH AND SAFETY**

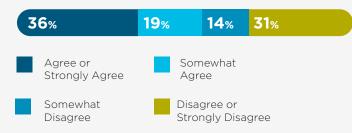
**OVERALL, MY INSTRUCTORS HAVE** SHOWN CARE AND CONCERN FOR ME AS THEY RESPOND TO COVID-19.



THE STAFF AND ADMINISTRATION AT THIS INSTITUTION HAVE DONE A GOOD JOB PROTECTING STUDENTS FROM THE NEGATIVE HEALTH CONSEQUENCES OF COVID-19.

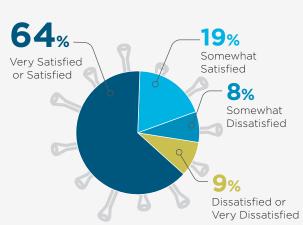


I FEEL STRESSED ABOUT THE POTENTIAL CONSEQUENCES OF COVID-19.



## SUPPORT AND INFORMATION

THE SUPPORT YOU ARE GETTING FROM THIS INSTITUTION TO HELP YOU NAVIGATE THE CHALLENGES OF THIS PANDEMIC.



THE COMMUNICATION YOU ARE GETTING FROM THIS INSTITUTION ABOUT ITS ONGOING RESPONSE TO THIS PANDEMIC.

17%

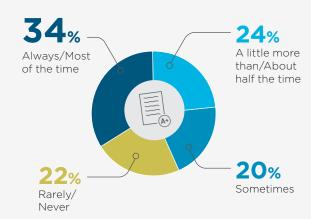


Dissatisfied or

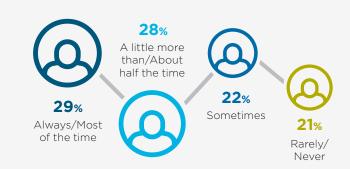
Very Dissatisfied

# **STUDENTS WORRY ABOUT:**

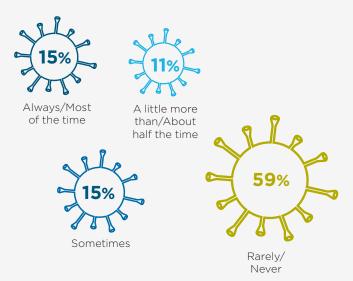
#### **DOING WELL IN COLLEGE**



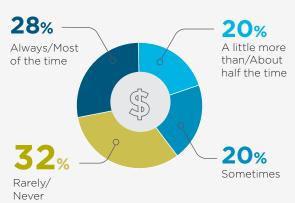
#### FRIENDSHIPS AND SOCIAL CONNECTIONS



# **ACCESS TO HEALTHCARE**



### **PAYING BILLS**



# **ACCESSING AND USING THE TECHNOLOGY NEEDED FOR CLASSES**

16%

16%

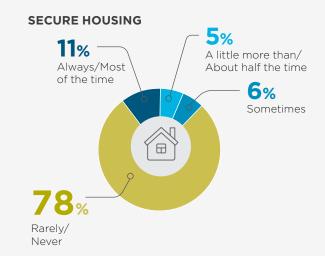
Always/Most

of the time

Sometimes

20%





12 ADVANCE | SPRING 2021 SPRING 2021 | ADVANCE 13